Get a Google MAPS API Key

You must have a Google Account that you use to login to Google services to follow these instructions.

Start by going to Google.com in your browser and login to Google.

Then go to the following web site URL:

https://developers.google.com/maps/documentation/javascript/usage

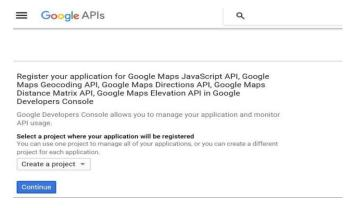
Click on the Get a Key button shown below:



You will see a message from Google such as the following:

Activate the Google Maps JavaScript API To get you started we'll guide you through the Google Developers Console to do a few things first: 1 Create or choose a project 2 Activate the Google Maps JavaScript API and related services 3 Create appropriate keys CANCEL CONTINUE

Click on Continue. Next you will see a screen like the following:



Click on Continue.

Get a Google MAPS API Key

Google will ask you what type of key to create.

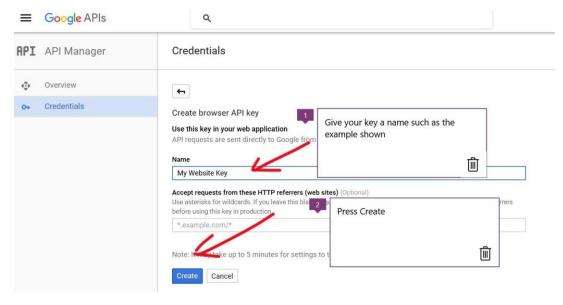
Create a new key

You need an API key to call certain Google APIs. The API key identifies your project. Also, it is used to enforce quotas and handle billing, so keep it safe.

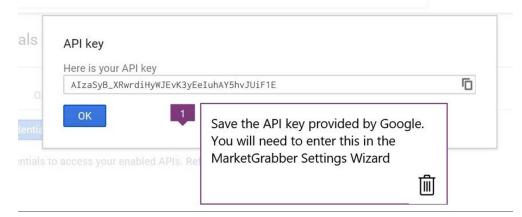


Click on Browser Key.

On the next screen enter a name for your key such as "My Website Key" and then press the Create button.



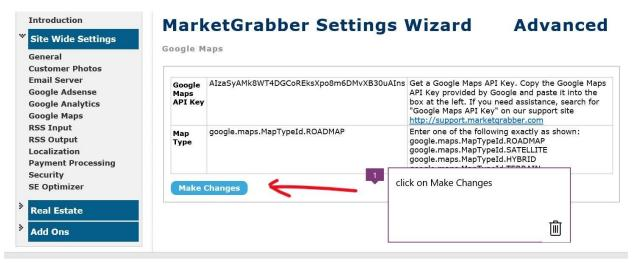
After a short amount of time Google will display your new API key.



Copy your API key and save it.

Get a Google MAPS API Key

Next login to your MarketGrabber back office. Click on System Settings and then click on Setting Wizard. Click on Site Wide Settings and then click on Google Maps.



Click on the Make Changes button:

Introduction Site Wide Settings	Marke		Set	tings Wizard	Ac	lvanced	
General	coogie maps						
Customer Photos Email Server Google Adsense Google Analytics	Google Maps API Key	Maps API Google and paste it into the box at the left. If you need assistance, sea					
Google Maps RSS Input RSS Output Localization	Мар Туре g	oogle.maps.MapType	google.m google.m google.m	nter one of the following exactly as shown: bogle.maps.MapTypeId.ROADMAP bogle.maps.MapTypeId.SATELLITE bogle.maps.MapTypeId.HYBRID bogle.maps.MapTypeId.TERRAIN			
Payment Processing Security SE Optimizer	Save Chan	ges		Paste in your Google Maps API I you copied from Google and pre Save Changes.	,		
Real Estate Add Ons				Now you will be able to add may your listings.	os to		
					Ŵ		

Paste in your Google Maps API key that you copied from Google and the Save Changes button.

Now you will be able to add maps to your listings.